

Crisis Residential Program- M St

ANNUAL REPORT

July 2023- June 2024

WHAT WE DO

CRISIS RESIDENTIAL PROGRAM is a comprehensive, short-term residential program that provides a less restrictive alternative to hospitalization. CRP provides treatment for adults experiencing a mental health crisis who require 24-house support in order to return to community living. The services provided are time-specific, member-focused, and strength-based. Services routinely avert the need for hospitalization through teaching clients to successfully manage their symptoms, addressing psychosocial stressors and empowering clients to become agents of change in their recovery.

SERVICES PROVIDED

WE PROVIDE PSYCHOSOCIAL REHABILITATION SERVICES FOR INDIVIDUALS IN ACUTE PSYCHIATRIC CRISIS. THESE INCLUDE:



24/7 staff support, medication stabilization



Psychosocial and therapeutic groups

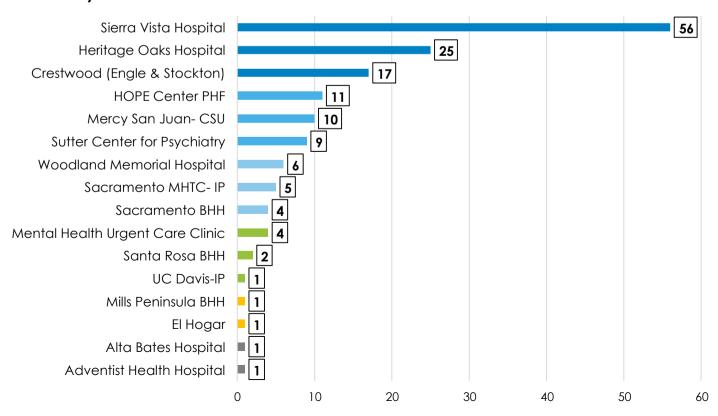


Connection to community resources, treatment and discharge planning



REFERRALS

Referrals by Source



DEMOGRAPHICS

All demographics below include all unduplicated admitted clients (N=147).*

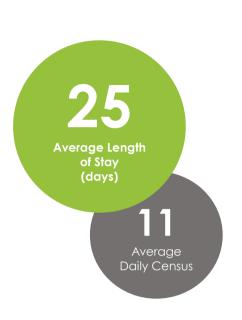
	#
Age Group	
18 – 25 years (TAY)	1
26 – 59 (Adult)	137
60+ (Older Adult)	9
Gender	
Female	50
Male	94
Other	2
Transgender	1
Sexual Orientation	
Bisexual	3
Gay/Lesbian	9
Heterosexual	124
Other	1
Unsure/Questioning	1
Declined to State	6
Unknown/Data Not Available	3
Race	
American Indian/Native Alaskan	1
Asian/Pacific Islander	4
Black/African American	37
Multi-Racial	6
Other Race	15
White/Caucasian	82
Unknown/Data Not Available	2

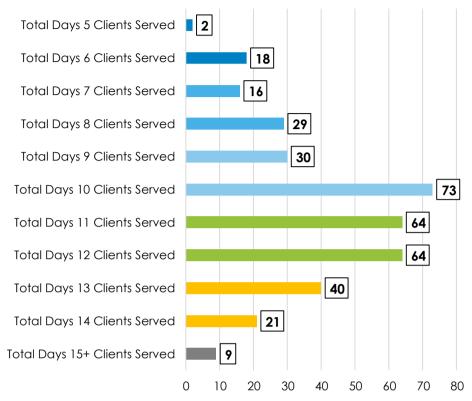
	#	
Ethnicity		
Cherokee	1	
Estonian	1	
Filipino	2	
Hispanic or Latino	4	
Irish	1	
Japanese	1	
Mexican/Mexican American	13	
Multi-Ethnic	6	
Not Hispanic	86	
Other	9	
Other Hispanic/Latino	15	
Samoan	1	
Declined to State	2	
Unknown/Data Not Available	5	
Primary Language		
English	144	
Spanish	2	
Unknown/Data Available	1	
Primary Diagnosis		
Bipolar and Related Disorders	24	
Depressive Disorders	42	
Personality Disorders	1	
Schizophrenia Spectrum and Other Psychotic Disorders	65	
Trauma and Stressor Related Disorders	3	

^{*}Primary diagnosis is duplicated as diagnoses may change between stays. However, it should be noted that 12 clients did not have a primary diagnosis listed.

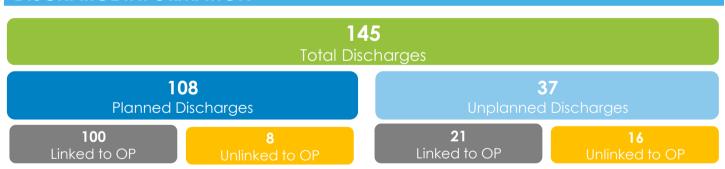
SERVICE INTENSITY

Due to the fact that a client can be admitted on the same day another client discharges, it is possible for more than 15 clients to be served on any given day.





DISCHARGE INFORMATION



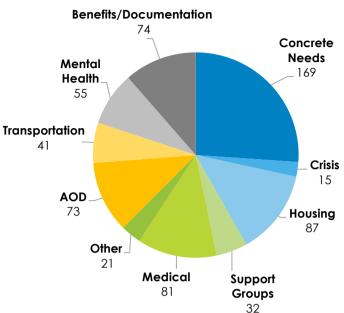
Discharge Reason



DISCHARGE INFORMATION (CONTINUED)

Outpatient Provider at Discharge





LIVING SITUATION AT ADMISSION AND DISCHARGE

The housing data below includes all discharges (duplicated) as housing status can fluctuate between admissions.



Living Situation at Discharge	
	Remained Homeless: 19
Became Housed: 37	Higher Level of Care: 3
Temporarily Housed: 33	Out of County: 2
	Unknown: 20
Remained Temporarily Housed: 2	Unknown: 3
Remained Housed: 17 Temporarily Housed: 5	Became Homeless: 1 Higher Level of Care: 1 Unknown: 2

CLIENT SATISFACTION

At the time of reporting, there were no competed Client Satisfaction Surveys filed for the 2023/2024 Fiscal Year.

This report was developed and distributed by Turning Point Community Program's Outcomes & Evaluation Department



A: 10850 Gold Center Drive, Suite 325, Rancho Cordova, CA 95670 P: (916) 364-8395 www.TPCP.org

